

ACE Nursing Student Presentation 2024

Linda Zhong
ACE Recruitment Consultant

ACE Nursing Presentation

- Eligibility Criteria
- Overview of the ACE Process
- Documentation
- ACE Match Algorithm
- Post-Match
- Information Sources

What is ACE?

- ACE is the only way to apply for a HWNZ funded Nurse Entry to Practice (NETP) or New Entry to Specialty Practice (NESP) graduate training programme in NZ
- The ACE Process is not the only way to apply for a Registered Nursing position

Eligibility Criteria

- Either be a New Zealand Citizen, Australian Citizen or hold a Permanent Resident Visa (Or Returning Resident Visa)
- You must have not practised as a New Zealand Registered Nurse continuously (full time 0.8FTE or more) for longer than six months before starting on the NETP programme. – Some situations will be acceptable.
- For full information please refer to the ACE Nursing website nursing.acenz.net.nz

Resident Visas – Not Eligible

- Resident Visas are not eligible as part of the ACE process for Health Workforce NZ funding
- Resident Visas may not have any work restrictions in New Zealand or are indefinite however, you are restricted for re-entry into NZ once you've left
- If you are a New Zealander born in Australia but have lived in New Zealand most or all of your life, you may not have a Permanent Resident Visa or have New Zealand Citizenship. You MUST check this

Example

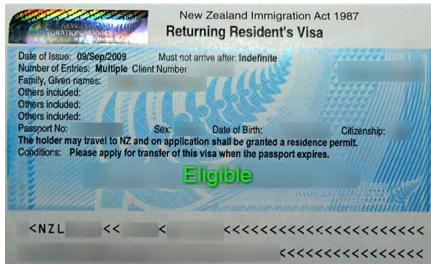


New Zealand Permanent Visas

Permanent Resident Visa



Returning Resident Visa



Mid-Year 2024 Timeline

Milestone	Date
ACE Nursing applications open	9am Wednesday, 3 April
ACE Nursing applications close	12pm (noon NZT) Tuesday, 30 April
ACE assess complete applications	Wednesday, 1 May - Friday, 10 May
Employers interview, shortlist and rank applicants	Monday, 13 May - Friday, 21 June
Applicants must have all employer preference changes to ACE	9am, Monday 24 June
ACE Nursing national match	Monday, 24 June - Friday, 28 June
ACE Nursing match outcome notified	Wednesday, 17 July
ACE Nursing Talent Pool Released	Thursday, 18 July

State Final Examinations 16 July

Overview of the ACE Process

4 weeks

2 weeks

6 weeks

2 weeks

Day after state final

New graduates submit applications to ACE

ACE assess application s and sends to employers

Employers interview, assess their preferred new graduates

Employers submit their ranked list of preferred new graduates to ACE

ACE completes the national match

Employers directly offer matched new graduates

ACE Process Flowchart

ACE Application Process

- Go to nursing.acenz.net.nz to register
 - Resume & Cover Letters
 - Certified Personal Identification & Residency Documents
 - Certified/Verified Academic Transcripts
 - Select employer and practice setting preferences
 - Request references

Documentation

Certified Documents

- NZ & AU Citizens: The photo page of Passport plus New Zealand Tertiary Student Identification Card or New Zealand Driver's License
- Permanent Resident Visa Holders: The photo page of an Overseas Passport plus Permanent Resident Visa plus New Zealand Tertiary Student Identification Card or New Zealand Driver's License

Resume & Cover Letter Preparation

- Ensure that your resumes and cover letters are clear, succinct and properly structured
- ACE Nursing resume & cover letter templates with instructions and advice are available for download online at the ACE Nursing website

Selecting your Preferences

- Select up to 3 Employers: Select minimum 1, maximum 3
- Choose Practice Settings: Select minimum 1, maximum 5
- You can apply to both NETP and NESP programmes through ACE

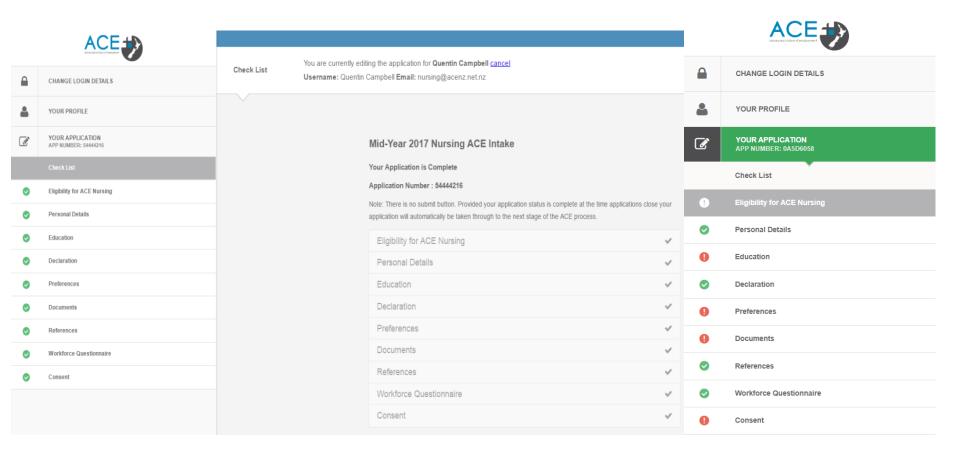
Practice Settings List

- Aged Residential Care
- Assessment, Treatment & Rehabilitation
- Cardiac Care includes Coronary Care Units and Cardiothoracic
- District Nursing
- Disability Health
- Emergency & Trauma
- Health of Older People within the DHB
- Intensive Care and High Dependency
- Medical
- Mental Health and Addictions (NESP)
- Neonatal
- Oncology
- Paediatrics/ Child Health/ Youth Health
- Perioperative Care (Theatre)
- Primary Health Care Including Practice Nursing, Plunket, GP Clinics, Accident & Medical Centres, Iwi Providers, Pacific Providers, School Nursing, Well Child Providers, NGO's and Hospice
- Public Health Nursing
- Rural Health
- Surgical
- Woman's Health

Requesting References

- You must provide two references, from one Nurse Preceptor and one Clinical Tutor who supervised your final placement
- Make sure you ask your referees for permission BEFORE you send the ACE electronic reference request
- Make sure the email address for your referees are correct
- Your referee report and your application is only complete once both your referees have completed and submitted your reference to ACE
- Both referees MUST complete and submit their referee reports to ACE before 12pm (noon), Tuesday 30th April 2024

Checklist Completed Application



Complete

Incomplete

Common application mistakes

- Applying to the wrong portal i.e. EN not RN Double check
- Entering contact details incorrectly double check name & email address of both yourself and referee
- Not getting documents certified
- Indicating a scholarship on application but not providing proof of scholarship
- Requesting references late in the application process, the earlier the better!

Applications Close

- Following the closure of the application portal ACE creates Excel spreadsheets for each employer listing all the applicants who ranked that employer as one of their preferred employers
 - Note that you will only be included in this spreadsheet if your application was complete at application close time of 12pm (noon), Tuesday 30th April 2024
- ACE then generates an assessment score for each candidate by assessing your application against the nationally agreed criteria and adds this score to the excel spreadsheets
- ACE then sends this spreadsheet to only the employers you have ranked as a preference
- Employers then review your application together with Primary Care, Aged Residential Care and Community Care facilities etc and create short lists based on their own local criteria and processes

ACE Assessment Score

- Referee Scores Combined
 - Maximum weight score of 70%
- Fitness to Practice
 - Maximum weight score of 10%
- Verified Academic Transcript
 - Maximum weight score of 10%
- Certified Bachelor of Nursing Scholarship
 - Maximum weight score of 10%

Interviews & Assessments

- Not everyone will be interviewed
- Employers use their own interview or assessment processes
- The ACE Consultant is not privy to the shortlist of applicants as this is an employer process
- Employers then send their selections & ranking of applicants back to ACE along with a confirmed number of positions that they have available

ACE Match Algorithm

- 1. If you are ranked above the line by all 3 employers, you will be matched your 1st preferred employer. However, if your first preferred employer did not rank you above the line but your second preferred employer did, you'll get matched to your 2nd preferred employer.
- 2. The algorithm will not take into account your Practice Setting preferences
- 3. The algorithm will match NESP candidates to NESP positions first and then NETP candidates to NETP positions
- 4. Candidates can only be matched to 1 employer

What Happens After the Match?

Not Initially Matched

- ✓ Receive notification email from ACE (9am morning)
- ✓ Go into the national talent pool sent to all employers
- ✓ If still eligible applicants can re-apply in next intake

Successfully Matched

- ✓ Receive notification email from ACE (9am morning)
- ✓ Receive offer letter from employer (From 1pm afternoon)
- ✓ Go back to employer with acceptance/decline

ACE Information Sources



ACE Nursing Website

https://nursing.acenz.net.nz

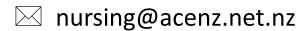


ACE Nursing Facebook Page



ACE Contact Centre (Mon – Fri)

① 0800 223 236





Kiwi Health Jobs Website

www.kiwihealthjobs.com



Regional Te Whatu Ora Career Websites

Any Questions?

